14-09-2020

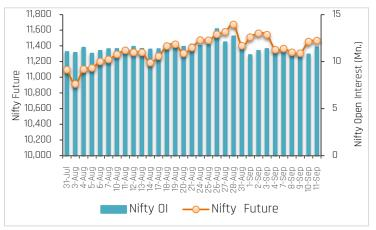


PARTICULARS	Last Closing	Previous Week	% Change
NIFTY SPOT	11464	11334	1.15
NIFTY FUTURES	11467	11352	1.02
BANKNIFTY SPOT	22480	23012	-2.31
BANKNIFTY FUTURES	22539	23027	-2.12
NIFTY PCR	1.49	1.22	22.13
NIFTY PCR-VOL	0.97	0.87	11.49
NIFTY OI(In Mn)	11.55	11.41	1.23
BANKNIFTY OI(In Mn)	1.68	1.56	7.69
INDIA VIX	20.71	22.15	-6.50
NIFTY BASIS POINTS	2.65	17.90	-85.20

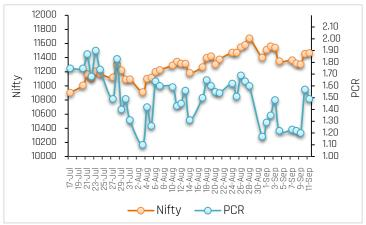
Index Outlook

Last week, the domestic equity market started on a weaker note. However, the index has managed to close with modest gains due to buying interest in large cap stocks. Finally, the Nifty futures settled on a positive note at 11467, up 1.02% (WoW) with an addition in open interest of 1.23% (WoW) indicating neutral bigs for the short term. The India VIX cool off by 6.50% and closed at 20.71% during the week, which indicates low volatility going ahead. The nifty put-call ratio currently stands at 1.49, up 22.13% (WoW). Technically, the index has seen weakness in the first half of the week, after forming a bearish engulfing candlestick pattern. However, the index has taken support close to its 50 DSMA, which is currently placed close to 11190. Thus, if the index sustains below 11190, then weakness till 11000-10800 levels could be possible. On the higher side, 11600 and 11800 will act as strong resistance. Technically, as long as the index remains below the high of the weekly engulfing pattern (11794), Sell on bounce strategy needs to be adopted. Traders should remain careful on the higher side. Going forward, rise in corona-virus infections and development in the vaccine, progress of monsoon, India-China border tension, new Sebi norms for multicap funds, hopes of US stimulus package, Rupee movement against the Dollar, Fiis flow, global cues, macroeconomic data, and crude oil price movement will dictate the trend on the bourses next week.

Nifty OI Trend



Nifty FutVsPcr



20 Sectors 15 10 **Dpen Interest** 5 Finance Media FMCG Textile Automobile Power Realty nfrastructure **Fertilisers** Capital_Goods Cement echnolog) -10 Index= Avg of Nifty+Banknifty

Sectoral Activity

- Last week, Technology, Metals, Oil&Gas, Cement and Realty, stocks saw Open Interest addition. Top names included COFORGE, MINDTREE, VEDL, HINDALCO, GAIL, BPCL, SHREECEM, RAMCOCEM, and DLF.
- Telecom, Finance, and Automobile sector saw Open Interest unwinding on the back of short covering and profit booking in the stocks.
- In the Banking space, IDFCFIRSTB, RBLBANK, SBIN, CANBK, KOTAKBANK, AXISBANK and HDFCBANK saw short build-up while short covering seen in PNB, and BANKBARODA.
- This week, some buying can be seen in AMARAJABAT, SUNTV, BALKRISIND, and LUPIN, while selling pressure can be seen in AXISBANK, TATASTEEL, HDFCBANK, and M&M.
- From sector space, Banking, Automobile, Technology, Capital Goods, Telecom, and Metals, stocks are likely to remain in focus in the forthcoming week.





Stocks to Watch Out (Weekly)

Long Build-up				
Symbol	Price	OI Change	Price Change	
COFORGE	2,098.55	79%	9%	
ADANIENT	297.20	28%	4%	
VEDL	132.30	25%	5%	
BPCL	428.80	20%	6%	

Long Unwinding				
Symbol	Price	OI Change	Price Change	
IDEA	11.15	-20%	-7%	
BHEL	37.05	-17%	-4%	
JINDALSTEL	201.90	-11%	-4%	
EXIDEIND	156.05	-10%	-5%	

Short Build-up				
Symbol	Price	OI Change	Price Change	
CONCOR	382.60	38%	-2%	
COALINDIA	125.60	28%	-5%	
BHARATFORG	465.40	22%	-5%	
GAIL	91.15	22%	-7%	

Short covering				
Symbol	Price	OI Change	Price Change	
TORNTPHARM	2,843.40	-23%	3%	
HEROMOTOCO	2,991.80	-18%	2%	
AMARAJABAT	748.05	-14%	2%	
IBULHSGFIN	198.80	-12%	3%	

Weekly Recommendation

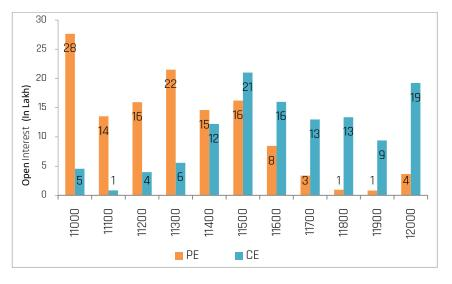
AMARAJABAT (748.20) -The stock has seen Open Interest unwinding of 14.20% along with positive price action indicating short covering. The stock can be bought in the range of 738-742 with a stop loss of 720 on closing basis for a target of 780.

Target: 780 Stop Loss: 720

TATASTEEL (408.80)- The stock has seen Open Interest addition of 9.18% along with negative price action indicating short build-up. The stock can be sold in the range of 412-415 with a stop loss of 432 on closing basis for a target of 385.

Target: 385 Stop Loss: 432

Nifty Options Snapshot



From the OI Concentration (24-Sep Series), addition of open interest on the call options front exists at the strike prices of 11500 and 12000 (with nearly 21.02 lacs and 19.22 lacs shares outstanding). This indicates that 11500 level would act as the resistance zone on the upside. On the Put options front, addition of open interest is at the strike prices of 11300 and 11000 (with nearly 21.50 lacs and 27.65 lacs shares outstanding respectively), indicating 11000 stronger support zone on the downside.

14-09-2020



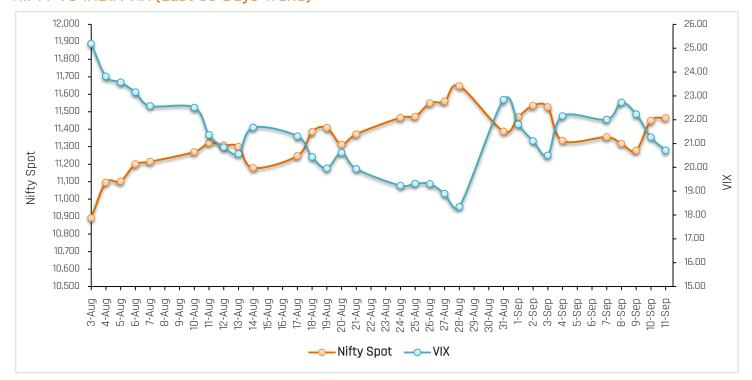
FII Stats (5 Days Trend)

(Rs. Cr.)	11-Sep	10-Sep	09-Sep	08-Sep	07-Sep
INDEX FUTURES	-467	609	-726	211	653
INDEX OPTIONS	351	5290	1414	441	-333
STOCK FUTURES	-238	447	191	438	-50
STOCK OPTIONS	19	64	-23	-99	-46

FII Open Interest Activity (Long & Short Ratio)

Date	Index Fut: Long/Short	Index Option: Long /Short	Index put: long /Short	Stock Fut Long/Short
4-Sep	1.16	1.47	1.73	1.32
7-Sep	1.36	1.36	1.63	1.31
8-Sep	1.43	1.37	1.66	1.32
9-Sep	1.21	1.27	1.77	1.31
10-Sep	1.40	1.54	1.85	1.32
11-Sep	1.27	1.48	1.74	1.31

NIFTY VS INDIA VIX (Last 30 Days Trend)



Observation: Any rise in India Vix this week would lead to either side movement in the Index. As per the above chart, India Vix has strong support at around 19.00 and resistance stands at 23.00.

Weekly Advance Decline Ratio (Nifty Stocks)

Advances	17
Declines	27
Unchanged	06

14-09-2020



ACMIII Retail Research Products

Informational Products	Recommendation Products	
Morning Notes	Momentum calls	
Equi-Tea	Smart Delivery trades	
Market Watch	Positional technical calls	
Investor First	Investment ideas	
Preview	Master trades High & Medium Risk	
Market Pulse	Techno Funda	
RBI Monitory Policy	Equity SIP	
Budget Report	Mutual fund model portfolios	
Weekly Derivatives Synopsis	Portfolio Doctor	
Rollover Snapshot		
Rollover Analysis (Monthly)		
For More Information on Retail Research Products please visit		

http://www.investmentz.com/research-report/



Retail Research Desk:

Email: retailresearch@acm.co.in

Research Analyst Registration Number:

INH000002483

CIN: U65990MH1993PLC075388 An ISO 9001:2015 Certified Company

Follow us on:













Information pertaining to Asit C. Mehta Investment Interrmediates Limited (ACMIIL):

ACMIIL is a SEBI registered Stock Broker, Merchant Banker, Portfolio Manager and Depository Participant. It is also a AMFI registered Mutual Fund Distributor. It does not have any disciplinary history. Its associate/group companies are Asit C. Mehta Commodity Services Limited, Asit C. Mehta Realty Services Pvt. Ltd, Asit C. Mehta Forex Pvt. Ltd, Nucleus IT Enabled Services , Asit C. Mehta Financial Services Limited (all providing services other than stock broking, merchant banking and portfolio management services.).

Disclosures

ACMIIL/its associates and its Research analysts have no financial interest in the companies covered on the report. ACMIIL/its associates and Research analysts did not have actual/beneficial ownership of one per cent or more in the companies being covered at the end of month immediately preceding the date of publication of the research report. ACMIIL/its associates or Research analysts have no material conflict of interest, have not received any compensation/benefits for any reason (including investment banking/ merchant banking or brokerage services) from either the companies concerned/third parties with respect to the companies covered in the past 12 months. ACMIIL/its associates and research analysts have neither managed or co-managed any public offering of securities of the companies covered nor engaged in market making activity for the companies being covered. Further, the companies covered neither are/nor were a client during the 12 months preceding the date of the research report. Further, the Research analyst/s covering the companies covered herein have not served as an officer/director or employee of the companies being covered

Disclaimer:

This report is based on information that we consider reliable, but we do not represent that it is accurate or complete and it should not be relied upon such. ACMIIL or any of its affiliates or employees shall not be in any way responsible for any loss or damage that may arise to any person from any inadvertent error in the information contained in the report. To enhance transparency we have incorporated a Disclosure of Interest Statement in this document. This should however not be treated as endorsement of the views expressed in the report.

You are also requested to refer to the disclaimer (which is deemed to be part and parcel and is applicable to this research report as well): http://www.investmentz.com/disclaimer