12-August-24

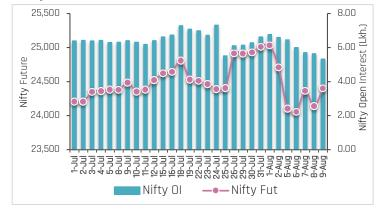
/ 10.80.00 _ 1			
PARTICULARS	Last Closing	Previous Week	% Change
NIFTY SPOT	24367.50	24717.70	-1.42
NIFTY FUTURES	24401.50	24711.55	-1.25
BANKNIFTY SPOT	50484.50	51350.15	-1.69
BANKNIFTY FUTURES	50574.10	51420.00	-1.65
NIFTY PCR	1.09	0.91	19.78
NIFTY OI(In Mn)	13.32	16.48	-19.17
BANKNIFTY OI(In Mn)	3.20	2.82	13.54
INDIA VIX	15.34	14.32	7.09
Nifty Basis Points	34.00	-6.15	-652.85

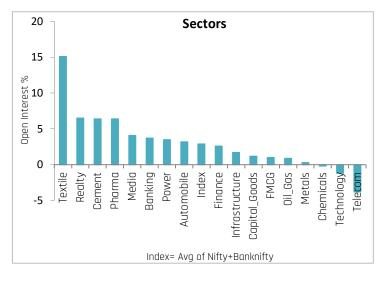


Index Outlook

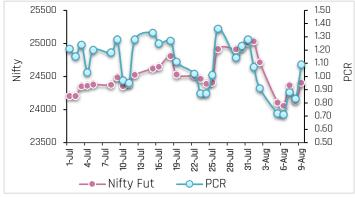
- The domestic benchmark indices Nifty & Bank Nifty both witnessed increased volatility during the week owing to increased global tensions. They however are managing to end the week in the green after witnessing a gradual ease off and recovery.
- Nifty futures are ending the week at 24,401.50, lower by 1.25% (WoW) with a reduction in Open Interest of -19.2% (WoW) suggesting ongoing Long Unwinding.
- Bank Nifty has however seen active participation in the down move with an increase in Open Interest of 13.5% (WoW), while prices fell by 1.65% (WoW), indicating the probability of Short Build-up during the week. However, holding above 50,700, Bank Nifty might witness a Short Covering rally towards 51,500.
- The volatility index, India VIX saw a sharp spike to start the week on a volatile note after Global markets witnessed a broad based sell off. India VIX after making a high of around 23, witnessed gradual cooling off and is currently ending the week above the 15 mark, higher by 18.3%.
- Another derivatives indicator, Nifty Put-Call ratio currently stands at 1.09 against 0.91 last week, which now indicates a higher put base providing support compared to last week.

Nifty OI Trend





Nifty Fut Vs Pcr



Sectoral Activity

- Last week, Textile, Cement, Realty, Pharma and Media sectors saw highest open interest addition. Top names included TRENT, ABFRL, JKCEMENT, SHREECEM, INDHOTEL, OBEROIRLTY and LALPATHLAB.
- 2. **The Telecom sector** witnessed reduction in open interest due to long unwinding in its stocks.
- 3. In the Banking space most of the components traded on a negative note with **BANDHANBNK**, **PNB**, **RBLBANK** & **INDUSINDBK** being the major losers.
- 4. This week, some buying can be seen in LALPATHLAB, ABB, OBEROIRLTY, while selling pressure can be seen in SAIL, BATAINDIA and INDUSINDBK.
- 5. From sector space **Media, Auto, Realty and Banking stocks** are likely to remain in focus for the forthcoming week.

12-August-24

Stocks to Watch Out (Weekly)



Long Build-up				
Symbol	Price	Price Chg %	OI Chg %	
LALPATHLAB	3,172.20	2.60	34.20	
TRENT	6,301.95	13.20	25.10	
PIIND	4,496.20	4.90	24.60	
LUPIN	2,122.35	7.90	23.00	

Long Unwinding				
Symbol	Price	Price Chg %	OI Chg %	
INDIAMART	2,742.00	-1.90	-22.00	
BSOFT	579.20	-5.00	-19.60	
GNFC	667.95	-1.90	-11.90	
INDIACEM	367.95	-1.30	-11.80	

Short Build-up				
Symbol	Price	Price Chg %	OI Chg %	
ABFRL	325.90	-3.20	25.60	
GODREJCP	1,443.30	-0.40	25.00	
LTTS	4,855.70	-4.40	24.80	
JKCEMENT	4,183.15	-1.80	24.60	

Short Covering				
Symbol	Price	Price Chg %	OI Chg %	
CUMMINSIND	3,732.95	6.10	-17.70	
CIPLA	1,577.55	2.80	-15.30	
BAJAJ-AUTO	9,792.10	1.60	-15.00	
BRITANNIA	5,766.40	1.70	-14.60	

Weekly Recommendation

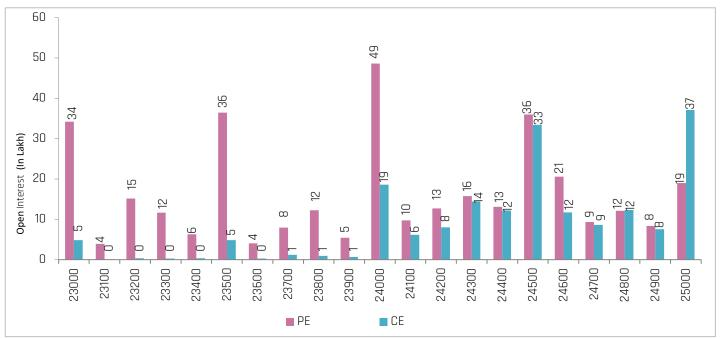
ASIANPAINT (3040.60) - The stock has recently witnessed a massive consolidation breakout and has begun likely addition of longs from the support zones near 3000. The stock can be bought in the range of 3000 – 3020 with a stop loss of 2935 on closing basis for a target of 3160 - 3240.

Target: 3240 Stop Loss: 2935

JSWSTEEL (905.10) - The stock has seen active addition of open interest during its upward price moves suggesting a bullish biasness. The stock can be bought in the range of 900 – 905 with a stop loss of 880 on closing basis for a target of 950.

Target: 950 Stop Loss: 880

Nifty Options Snapshot







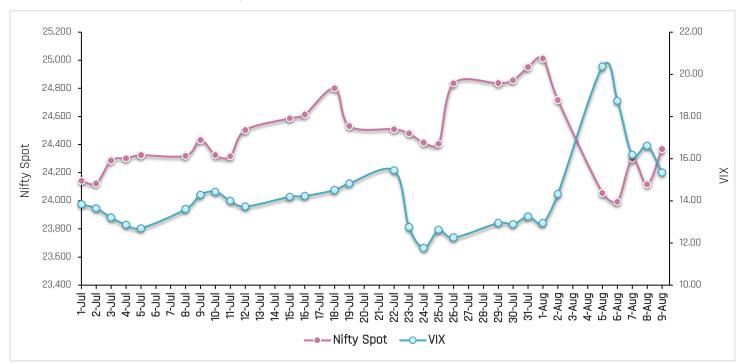
FII Stats (5 Days Trend)

(Rs. Cr.)	09-Aug	08-Aug	07-Aug	06-Aug	05-Aug
INDEX FUTURES	460.98	-2943.2	-1032.45	-2031.16	-2433.94
INDEX OPTIONS	95.68	61241.69	14039.78	46488.56	-20355.6
STOCK FUTURES	3665.46	-10224.1	3054.3	-1308.87	1391.25
STOCK OPTIONS	-1580.22	-1825.34	-1210.82	-2004.44	-1569.13

FII Open Interest Activity (Long & Short Ratio)

Date	Index Fut: Long/Short	Index Calls: Long /Short	Index Put: Long /Short	Stock Fut: Long/Short
09-Aug	1.09	1.22	1.44	1.31
08-Aug	1.06	1.28	1.58	1.28
07-Aug	1.27	1.53	1.79	1.37
06-Aug	1.35	1.3	1.57	1.35
05-Aug	1.51	1.13	1.27	1.36

NIFTY VS INDIA VIX (Last 30 Days Trend)



Observation: Any rise in India Vix this week would lead to either side movement in the Index. As per the above chart, India Vix has strong support at around 10.00 and resistance stands at 22.00.

Weekly Advance Decline Ratio (Nifty Stocks)

Advances	11
Declines	35
Unchanged	04

12-August-24



ACMIIL Retail Research Products

Informational Products	Recommendation Products
Morning Notes	Momentum calls
Market Watch	Smart Delivery trades
Weekly Technical Synopsis	Positional technical calls
Quarterly Kaleidoscope	Investment ideas
Market Pulse	Master trades High & Medium Risk
RBI Monetary Policy	Techno Funda
Budget Report	Stock Basket
Weekly Derivatives Synopsis	Mutual fund model portfolios
Rollover Snapshot	Portfolio Doctor
Rollover Analysis (Monthly)	IPO Note
Special Report (Industry/Calendar year/Financial year)	
Investment Idea	

For More Information on Retail Research Products please visit

https://www.investmentz.com/research-services



Retail Research Desk:

Devang Shah E: devang.shah@acm.co.in
Hrishikesh Yedve E: hrishikesh.yedve@acm.co.in
Ruchi Jain E: ruchi.jain@acm.co.in

Kamlesh Jain E: <u>kamlesh.jain@acm.co.in</u>

Email: retailresearch@acm.co.in

Research Analyst Registration Number:

INH000016940

CIN: U65990MH1993PLC075388

Download Investmentz app:









Information pertaining to Asit C. Mehta Investment Interrmediates Limited (ACMIIL):

ACMIIL is a SEBI registered Stock Broker, Merchant Banker, Portfolio Manager, Research Analyst and Depository Participant. It is also a AMFI registered Mutual Fund Distributor. Its associate/group companies are Asit C. Mehta Commodity Services Limited, Nucleus IT Enabled Services, and Asit C. Mehta Financial Services Limited (all providing services other than stock broking, merchant banking and portfolio management services.).

Disclosures

ACMIIL/its associates and its Research analysts have no financial interest in the companies covered on the report. ACMIIL/its associates and Research analysts did not have actual/beneficial ownership of one per cent or more in the companies being covered at the end of month immediately preceding the date of publication of the research report. ACMIIL/its associates or Research analysts have no material conflict of interest, have not received any compensation/benefits for any reason (including investment banking/merchant banking or brokerage services) from either the companies concerned/third parties with respect to the companies covered in the past 12 months. ACMIIL/its associates and research analysts have neither

managed or co-managed any public offering of securities of the companies covered nor engaged in market making activity for the companies being covered. Further, the companies covered neither are/nor were a client during the 12 months preceding the date of the research report. Further, the Research analyst/s covering

the companies covered herein have not served as an officer/director or employee of the companies being covered

Disclaimer:

This report is based on information that we consider reliable, but we do not represent that it is accurate or complete and it should not be relied upon such. ACMIIL or any of its affiliates or employees shall not be in any way responsible for any loss or damage that may arise to any person from any inadvertent error in the information contained in the report. To enhance transparency we have incorporated a Disclosure of Interest Statement in this document. This should however not be treated as endorsement of the views expressed in the report.

You are also requested to refer to the disclaimer (which is deemed to be part and parcel and is applicable to this research report as well): http://www.investmentz.com/disclaimer