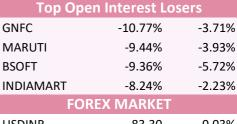
05-Aug-24 CORPORATE AND ECONOMY NEWS

- Britannia Industries Q1 FY25 Highlights (Consolidated, YoY): Revenue rose 6% to Rs 4,250.3 crore. Ebitda rose 9% to Rs 753.66 crore. Margin stood at 17.7% versus 17.2% Net profit up 11% at Rs 505 crore.
- Titan Q1 FY25 (Consolidated, YoY): Revenue up 11.5% to Rs 13,266 crore. Ebitda up 11% to Rs 1,247 crore. Margin at 9.4% versus 9.5%. Net Profit down 5% to Rs 715 crore.
- Delhivery Q1 FY 25 (Consolidated, QoQ): Revenue up 5% at Rs 2,172 crore. Ebitda up 112% at Rs 97 crore. Ebitda margin at 4.5% versus 2.2% Net profit at Rs 54 crore versus loss of Rs 68 crore.
- Medplus Health Services Q1 FY 25 (Consolidated, YoY): Revenue up15.96% at Rs 1489 crore. Ebitda up 32.76% at Rs 94 crore. Ebitda margin up 79 bps at 6.31%. Net profit up 257.5% at Rs 14.3 crore.
- Archean Chemical Industries Q1 FY25 (Consolidated, YoY): Revenue down 37.9% at Rs 213 crore. Ebitda down 47% at Rs 71 crore. Margin at 33.5% versus 39.2%. Net profit down 52.1% at Rs 45 crore.
- Sheela Foam Q1 FY 25 (Consolidated, YoY): Revenue up 26% at Rs 810 crore. Ebitda down 23% at Rs 60 crore. Ebitda margin at 7.4% versus 12.1%. Net profit up 9 % at Rs 47 crore.
- LIC Housing Finance Q1 FY25 (Standalone, YoY): Total income up 0.5% at Rs 6,784 crore. Net profit down 1.8% at `Rs 1,300 crore.
- **SJVN:** The Cabinet Committee on Economic Affairs has approved the investment of Rs 5,792.36 crore for the 669 MW Lower Arun Hydro Electric Project at a levelized tariff of Rs 4.99 per unit.
- Mahindra & Mahindra Financial Services: The company reported overall disbursement at Rs 4,530 crore, up 3% year-on-year, Business assets at Rs 1.07 lakh crore, up 22% year-on-year, and Collection efficiency at 95% for the month of July.
- Samvardhana Motherson International: The company will acquire Sojitz Corp's 34% stake in JV Motherson Auto Solutions for Rs 237 crore.
- **Power Grid Corporation Of India:** The company emerged as a successful bidder for an inter-state transmission line in Rajasthan.
- HEG: The board is to consider a stock split on August 13.
- **Power Mech Projects:** The company received an order worth Rs 142 crore for the revival of Phase II of Meenakshi Energy in Nellore district, Andhra Pradesh.
- **Gland Pharma:** USFDA conducted an unannounced inspection at the company's facility for Good Manufacturing Practices between July 25 and August 2 and concluded with three 483 observations.
- Jyothy Labs: Sanjay Agarwal resigned as CFO effective August 21.
- Aptech: Pawan Nawal was appointed as Group CFO effective August 2.
- Mahindra & Mahindra: The company subsidiary Classic Legends executed a JV agreement with Tube Investments of India in the ratio of 50:50 to use the BSA Marks in India for motorcycles, their parts, and accessories to be manufactured and sold by the subsidiary.

Source: Bloombergquint, Economic Times, Business Standard, Business Line, Times of India, Mint, Indian Express, Business Today, Indian Express, Money Control, in.investing, Cnbctv18.

ACMIIL | Retail Research | Morning Notes

Revenue rose 6%	INDIAN	INDICES
gin stood at 17.7%	Index	Clsg
	BSE Sensex	80982
D. 12.200	Nifty	24718
Rs 13,266 crore.	Banknifty	51350
. Net Profit down	Inida Vix	14.32
	GLOBAL	INDICE
at Rs 2,172 crore.	DJIA	39737
2.2% Net profit at	Nasdaq	16776
	FTSE	8175
enue up15.96% at	CAC	7252
rgin up 79 bps at	DAX	17661
	Nikkei	35910
): Revenue down	Hang Seng	16946
in at 33.5% versus	SECTOR IN	IDEX (N
	IT	39730
% at Rs 810 crore.	Infra	9379
5 12.1%. Net profit	Energy	44334
	FMCG	61745
me up 0.5% at Rs	Pharma	21903
	Auto	25714
as approved the	Metals	9315
un Hydro Electric	Midcap	57914
	Nifty 500	23259
reported overall	DII/FII INVEST	MENT (
s assets at Rs 1.07	DII	
95% for the month	FII/FPI	
	Top Open Int	erest G
quire Sojitz Corp's	Symbol	Curr
	CHAMBLFERT	27.06%
successful bidder	CUMMINSIND	9.57%
	ABCAPITAL	8.59%
	UPL	8.45%
	Top Open In	terest L



USDINK	83.30	0.03%
EURINR	89.21	0.11%
COMMC	DITY MARKI	ET
Gold (\$/OZ)	2332.00	-0.43%
Silver(\$/OZ)	27.29	-0.27%
Brent (\$/Bbl)	88.31	-0.12%
Copper(\$/Lbs)	4.46	0.73%

Source: in.investing.com; As on 8:10 am IST

By Asit C. Mehta

Chg

-1.08%

-1.17%

-0.41%

10.75%

-1.51%

-2.43%

-1.31%

-1.61%

-2.33%

-5.81%

-2.08%

-2.41%

-1.60%

-1.38%

-0.69%

0.52%

-2.92%

-2.70%

-0.99%

-1.05%

2,966

-3,310

% Chg

0.44% -8.37%

-3.92%

-4.31%

IN.CR.)

ainers

SE)

MARKET SCAN

05-Aug-24

GLOBAL MARKETS

Global Market Update

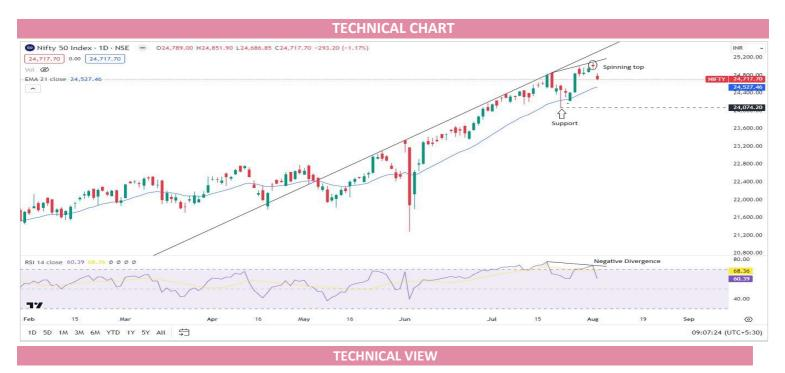
US stocks sold off for a second straight session on Friday, and the Nasdaq Composite confirmed it was in correction territory after a soft jobs report stoked fears of an oncoming recession. The Dow Jones Industrial Average fell 610.71 points, or 1.51%, to 39,737.26, the S&P 500 lost 100.12 points, or 1.84%, to 5,346.56 and the Nasdaq Composite lost 417.98 points, or 2.43%, to 16,776.16.

Crude Oil

Oil prices hovered at eight-month lows on Monday as fears of a recession in the United States, the world's top oil consumer, offset concerns that escalating tensions in the Middle East may affect supplies from the largest producing region.

Gift Nifty

The GIFT Nifty is trading weak, indicating a gap-down start for the day. Nifty futures were trading at 24,373.5 at 07:00 am IST.



Nifty Outlook:

Domestic benchmark indices, Sensex and Nifty 50, paused their five-day record run on Friday due to weak global cues. Technically speaking, on Thursday, both indices formed a spinning top candle. On Friday, they maintained below the spinning top candle's low, indicating weakness. As a result, in the short term, 25,080 and 82,130 will act as stiff resistance for Nifty and Sensex, respectively. On the downside, 24,000 will provide significant support for the Nifty, while 80,500-80,400 will act as support for the Sensex in the immediate term.

Bank Nifty Outlook:

The Bank Nifty index opened on a negative tone but witnessed buying interest at lower levels. However, due to strong selling pressure, the index settled on a negative note at 51,350. Technically, the index is still consolidating in the band of around 51,000-52,300. Thus, it is advised to wait for a decisive breakout / breakdown of this range, which will determine the further direction for the Bank Nifty.

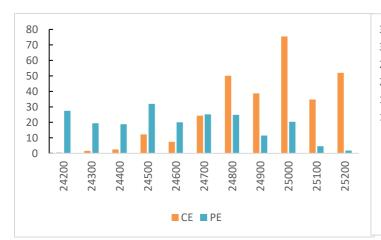
05-Aug-24



DERIVATIVES INDICATORS				
	Last Closing	Previous Day	Changes %	Out Come
NIFTY AUG FUT	24711.55	25032.25	-1.28%	Long Unwinding
NIFTY OI (Total)	16478375	16926400	-2.65%	Long Unwinding
BANKNIFTY AUG FUT	51429.30	51753.40	-0.63%	Chart Duildun
BANKNIFTY OI (Total)	2815425	2688660	4.71%	Short Buildup
NIFTY PCR - OI	0.91	1.29	-29.46%	Neutral
INDIA VIX	14.32	12.93	10.75%	High volatility

WEEKLY OPTION'S OPEN INTEREST

Nifty Option OI - 08 Aug (OI in Lakhs)



50700 50800 51000 51100 51200 51200 51300 51400 51500 51500 51700 51900 52300 CE PE

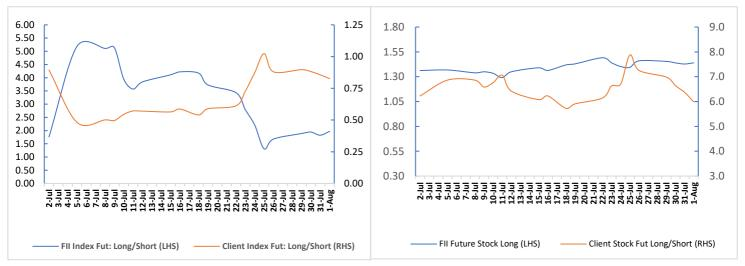
BankNifty Option OI - 07 Aug (OI in Lakhs)

	Securities in Ban For Trade Date 05-AUG-2024:
-1394.66	ABCAPITAL BSOFT CHAMBLFERT GNFC GRANULES INDIACEM INDIAMART
32869.28	RBLBANK
-8106.62	
-1572.34	
	32869.28 -8106.62



Fiis Vs Client Index Fut Long Short Ratio

Fiis Vs Client Stock Fut Long Short Ratio



LTF

LTTS

VBL

IOC

TRENT

RKFORGE

CARBORUNIV

05-Aug-24

26-Jul

26-Jul

26-Jun

30-Jul

30-Jul

30-Jul

01-Aug

05-Aug-	24						
Retail Research Technical & Fundamental Calls for the Month of August-2024							
Positional Calls (For 1-3 Months)							
Date	Company	Rec	Rec Price	Stop Loss	Target	Status	Net Returns%
05-Mar	TRIDENT	Accu	38.94	34.64	47.64-51.64	Open	
25-Jun	HAPPSTMNDS	Accu	820-840	795	900-950	Open	
01-Jul	RELIANCE	Accu	3035-3115	2940	3300-3500	Open	
19-Jul	BAJAJFINSV	Accu	1598-1636	1560	1720-1800	Open	
25-Jul	NESTLEIND	Accu	2390-2470	2330	2650-2800	Open	
25-Jul	SCHAEFFLER	Accu	3825-4025	3600	4500-5000	Open	

164

790

1645

4800

1495

167

5400

195-205

900-950

1840-1940

5540-5900

1700-1800

6200-6500

195-210

Open

Booked

Open

Open

Open

Open

Open

170.5-176.5

820-840

1690-1730

5040-5170

1540-1590

172.5-182.5

5625-5775

Accu

Accu

Accu

Accu

Accu

Accu

Accu

Investment Idea (For Long Term)

Date	Company	Rec	Rec Price	Target	Status	Net Returns%
24-Nov	ADORWELD	Accu	1500-1520	1806	Open	
01-Jan	AIAENG	Accu	3650-3690	4909	Open	
03-Jan	TCI	Accu	825-835	1080	Open	
24-Jan	APLAPOLLO	Accu	1495-1505	2077	Open	
29-Jan	AUTOAXLES	Accu	2120-2130	2906	Open	
23-Feb	ASTRAL	Accu	2080-2100	2627	Open	
25-Apr	CAPLIPOINT	Accu	1320-1330	1675	Open	
02-Jul	TIMETECHNO	Accu	320-330	426	Open	
31-Jul	ALICON	Accu	1235-1265	1765	Open	

For More Information on Retail Research Products please visithttps://www.investmentz.com/research-services

Asit C. Mehta INVESTMENT INTERRMEDIATES LTD.

Retail Research Desk:

Devang Shah	E: <u>devang.shah@acm.co.in</u>	
Hrishikesh Yedve	E: hrishikesh.yedve@acm.co.in	
Ruchi Jain	E: <u>ruchi.jain@acm.co.in</u>	
Kamlesh Jain	E: <u>kamlesh.jain@acm.co.in</u>	
Email: retailresearch@acm.co.in		

Research Analyst Registration Number: INH000002483 CIN: U65990MH1993PLC075388 Download Investmentz app:



f 🖸 in 🔰 🙆



services.). Disclosures

ACMIIL/its associates and its Research analysts have no financial interest in the companies covered on the report. ACMIIL/its associates and Research analysts did not have actual/beneficial ownership of one per cent or more in the companies being covered at the end of month immediately preceding the date of publication of the research report. ACMIIL/its associates or Research analysts have no material conflict of interest, have not received any compensation/benefits for any reason (including investment banking/ merchant banking or brokerage services) from either the companies concerned/third parties with respect to the companies covered in the past 12 months. ACMIIL/its associates and research analysts have neither

ACMIIL is a SEBI registered Stock Broker, Merchant Banker, Portfolio Manager, Research Analyst and Depository Participant. It is also a AMFI registered Mutual Fund Distributor. Its associate/group companies are Asit C. Mehta Commodity Services Limited, Nucleus IT Enabled Services, and Asit C. Mehta Financial Services Limited (all providing services other than stock broking, merchant banking and portfolio management

Information pertaining to Asit C. Mehta Investment Interrmediates Limited (ACMIIL):

managed or co-managed any public offering of securities of the companies covered nor engaged in market making activity for the companies being covered. Further, the companies covered neither are/nor were a client during the 12 months preceding the date of the research report. Further, the Research analyst/s covering the companies covered herein have not served as an officer/director or employee of the companies being covered Disclaimer:

This report is based on information that we consider reliable, but we do not represent that it is accurate or complete and it should not be relied upon such. ACMIIL or any of its affiliates or employees shall not be in any way responsible for any loss or damage that may arise to any person from any inadvertent error in the information contained in the report. To enhance transparency we have incorporated a Disclosure of Interest Statement in this document. This should however not be treated as endorsement of the views expressed in the report.

You are also requested to refer to the disclaimer (which is deemed to be part and parcel and is applicable to this research report as well) :http://www.investmentz.com/disclaimer

4.70%