ROLLOVER SNAPSHOT (D-2) 30-10-2019

Nifty Rollover Analysis

- The rollover for Nifty Futures advances as 30% positions got rolled over to the November series as on D-2 days prior to expiry.
- The current rollovers are lower as compare with its three months average of **39%** respectively observed at the same point prior to expiry.
- 3. The rollover cost for long rollovers closed at **42** bps.
- The total open interest in Nifty Futures across all contracts stands at 17.10Mn shares.
- 5. The Market wide October expiry rollover is at **41%** on **D-2** as compared to **52%** on same day of previous expiry.

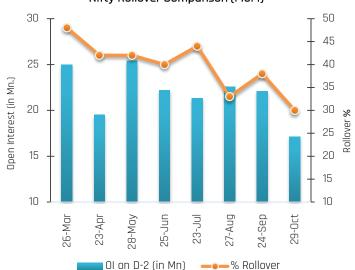
Banknifty Rollover Analysis

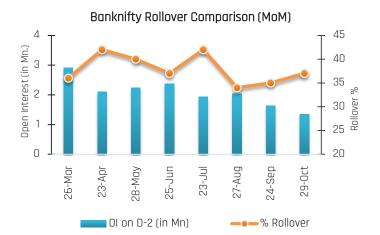
- The BankNifty October expiry rollover is higher at 37% on D-2 compared with 35% on same day of previous expiry.
- 7. BankNifty Futures OI stands at **1.34mn** shares as against the OI of **1.63mn** shares on **D-2** of the last series.
- 8. The rollover cost for long rollovers closed at **45** bps.
- The current rollovers in BankNifty are inline as compare with its three months average of 37% respectively observed at the same point prior to expiry.

Positive Deviation in Rollover for NIFTY Stocks				
Symbol	Rollover	3 Months Avg	Divergence	Roll cost %
YESBANK	53%	48%	5%	0.34
GAIL	53%	52%	1%	0.48
WIPRO	61%	61%	0%	0.27

Strong Rollover in Non Index Stocks				
Symbol	Rollover	3 Months Avg	Divergence	Roll cost %
ADANIENT	70%	58%	11%	0.72
NMDC	56%	47%	9%	-0.09
UBL	62%	53%	8%	0.54
IBULHSGFIN	57%	48%	8%	-7.79
GLENMARK	55%	48%	7%	0.34

Nifty Rollover Comparison (MoM)





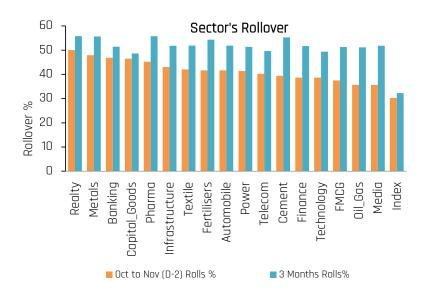
Negative Deviation in Rollover for NIFTY Stocks				
Symbol	Rollover	3 Months Avg	Divergence	Roll cost %
DRREDDY	21%	56%	-35%	0.43
BAJAJ-AUTO	27%	58%	-31%	0.45
HDFC	39%	70%	-31%	0.43
ONGC	16%	44%	-28%	-1.44
M&M	26%	53%	-27%	0.44

Weak Rollover in Non Index Stocks				
Symbol	Rollover	3 Months Avg	Divergence	Roll cost%
SRTRANSFIN	19%	55%	-36%	-0.03
DABUR	20%	56%	-35%	0.15
PETRONET	28%	58%	-30%	-1.45
BOSCHLTD	16%	46%	-30%	0.50
SHREECEM	26%	54%	-29%	0.35



ROLLOVER SNAPSHOT (D-2) 30-10-2019





Sector / Stock Rollover Activity:

- From the Sectoral action, low rollovers were seen in across all sectors on D-2 as compared to three month's average as highlighted in the chart.
- 2. Within Nifty50 space Index heavyweight like YESBANK and GAIL witnessed aggressive rollover in November series while low rolls seen in DRREDDY, ONGC, M&M, RELIANCE, ASIANPAINT, HINDPETRO, COALINDIA, and HEROMOTOCO.
- 3. From the Midcap space ADANIENT, IBULHSGFIN, GLENMARK, SIEMENS, AMARAJABAT, EXIDEIND and TORNTPHARM saw higher rollover whereas, SRTRANSFIN, SHREECEM, M&MFIN, CENTURYTEX, UJJIVAN, MGL and MARICO observed to the low rollovers so far.

Asit C. Mehta INVESTMENT INTERRMEDIATES LTD.

Retail Research Desk:

Akhil Rathi	D: 91 22 2858 3210
Hrishikesh Yedve	D: 91 22 2858 3207
Neeraj Sharma	D: 91 22 2858 3208
Rohan Gawale	D: 91 22 2858 3213
Vrinda Aditya	D: 91 22 2858 3209
Karan Desai	D: 91 22 2858 3221

Email: retailresearch@acm.co.in

Research Analyst Registration Number: INH000002483 CIN: U65990MH1993PLC075388

An ISO 9001:2015 Certified Company







Information pertaining to Asit C. Mehta Investment Interrmediates Limited (ACMIIL):

ACMIL is a SEBI registered Stock Broker, Merchant Banker and Depository Participant. It is also a AMFI registered Mutual Fund Distributor. It does not have any disciplinary history. Its associate/group companies are Asit C. Mehta Commodity Services Limited, Asit C. Mehta Realty Services Pvt. Ltd, Asit C. Mehta Forex Pvt. Ltd, Nucleus IT Enabled Services , Asit C. Mehta Financial Services Limited (all providing services other than stock broking and merchant banking).

Disclosures

ACMIIL/its associates and its Research analysts have no financial interest in the companies covered on the report. ACMIIL/its associates and Research analysts did not have actual/beneficial ownership of one per cent or more in the companies being covered at the end of month immediately preceding the date of publication of the research report. ACMIIL/its associates or Research analysts have no material conflict of interest, have not received any compensation/ benefits for any reason (including investment banking/merchant banking or brokerage services) from either the companies oncerned/third parties with respect to the companies covered in the past 12 months. ACMIIL/its associates and research analysts have neither managed or co-managed any public offering of securities of the companies covered nor engaged in market making activity for the companies being covered. Further, the companies covered neither are/nor were a client during the 12 months preceding the date of the research report. Further, the Research analyst/s covering the companies covered herein have not served as an officer/director or employee of the companies being covered

Disclaimer:

This report is based on information that we consider reliable, but we do not represent that it is accurate or complete and it should not be relied upon such. ACMIIL or any of its affiliates or employees shall not be in any way responsible for any loss or damage that may arise to any person from any inadvertent error in the information contained in the report. To enhance transparency we have incorporated a Disclosure of Interest Statement in this document. This Follow us on: should however not be treated as endorsement of the views expressed in the report