ROLLOVER SNAPSHOT 22-09-2020



Nifty Rollover Analysis

- The rollover for Nifty Futures advances as 25% positions got rolled over to the October series as on D-3 days prior to expiry.
- The current rollovers are lower compare with its three months average of 32% respectively observed at the same point prior to expiry.
- 3. The rollover cost for long rollovers closed at **15 bps**.
- 4. The total open interest in Nifty Futures across all contracts stands at **10.98Mn** shares.
- 5. The Market wide September expiry rollover is at 36% on D-3 as compared to 45% on same day of previous expiry.

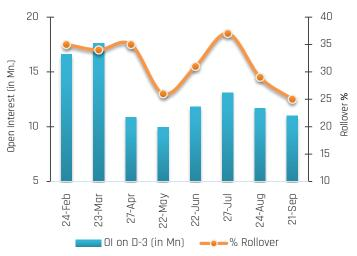
Banknifty Rollover Analysis

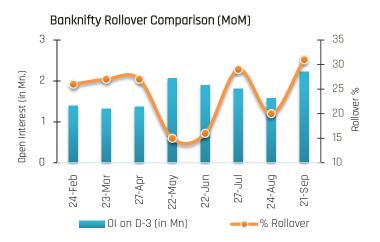
- The BankNifty September expiry rollover is higher at **31%** on
 D-3 compared with **20%** on same day of previous expiry.
- 7. BankNifty Futures OI stands at **2.22mn** shares as against the OI of **1.58mn** shares on **D-3** of the last series.
- 8. The rollover cost for long rollovers closed at **10 bps**.
- The current rollovers in BankNifty is higher as compare with its three months average of 22% respectively observed at the same point prior to expiry.

Positive Deviation in Rollover for NIFTY Stocks					
Symbol	Rollover	3 Months Avg	Divergence	Roll cost%	
BAJFINANCE	49%	37%	13%	-0.22	
HINDALCO	36%	24%	12%	0.45	
TITAN	48%	38%	10%	0.28	
MARUTI	43%	33%	10%	0.38	
POWERGRID	33%	24%	10%	0.23	
Strong Rollover in Non Index Stocks					

Strong Rollover in Non Index Stocks					
Symbol	Rollover	3 Months Avg	Divergence	Roll cost%	
IBULHSGFIN	50%	24%	25%	0.03	
GLENMARK	58%	33%	25%	0.77	
RBLBANK	48%	33%	15%	-0.74	
PNB	50%	35%	15%	0.49	
BOSCHLTD	44%	30%	14%	0.25	

Nifty Rollover Comparison (MoM)



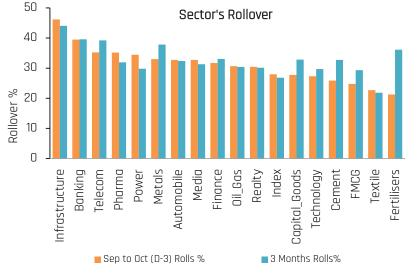


Negative Deviation in Rollover for NIFTY Stocks				
Symbol	Rollover	3 Months Avg	Divergence	Roll cost%
HINDUNILVR	16%	39%	-23%	0.09
TATASTEEL	25%	38%	-13%	0.40
TCS	20%	29%	-9%	-0.09
ULTRACEMCO	17%	26%	-9%	0.44
HDFCBANK	27%	35%	-9%	-0.26
Weak Rollover in Non Index Stocks				
Symbol	Rollover	3 Months Avg	Divergence	Roll cost%

Symbol	Rollover	3 Months Avg	Divergence	Roll cost%
JINDALSTEL	1%	44%	-42%	-1.45
ADANIENT	5%	33%	-28%	0.20
IDEA	26%	53%	-26%	0.97
TATACHEM	8%	33%	-24%	1.36
BHEL	6%	30%	-24%	1.02

ROLLOVER SNAPSHOT 22-09-2020





Sector / Stock Rollover Activity:

- From the Sectoral action, rollovers accelerated for Infrastructure, Pharma, Media, Power and Automobile, where as low rollovers were seen in Fertilizers, FMCG, Capital Goods, Cement and Technology sector stocks on D-3 as compared to three month's average as highlighted in the chart.
- Within Nifty50 space Index heavyweight like TITAN, BAJFINANCE, MARUTI POWERGRID, BPCL, TATAMOTORS, and ONGC witnessed aggressive rollover in October series while low rolls seen in HINDUNILVR, TATASTEEL TCS, ULTRACEMCO and HDFCBANK.
- 3. From the Midcap space IBULHSGFIN, PNB, RBLBANK, BOSCHLTD, NATIONALUM and ESCORTS saw higher rollover whereas, JINDALSTEL, CANBK, TATACHEM, BHEL, MFSL and EXIDEIND observed low rollovers so far.

Asit C. Mehta INVESTMENT INTERRMEDIATES LTD.

Retail Research Desk:

Email: retailresearch@acm.co.in

Research Analyst Registration Number:

INH000002483

CIN: U65990MH1993PLC075388

An ISO 9001:2015 Certified Company

Follow us on:





Information pertaining to Asit C. Mehta Investment Interrmediates Limited (ACMIIL):

ACMIIL is a SEBI registered Stock Broker, Merchant Banker, Portfolio Manager and Depository Participant. It is also a AMFI registered Mutual Fund Distributor. It does not have any disciplinary history. Its associate/group companies are Asit C. Mehta Commodity Services Limited, Asit C. Mehta Realty Services Pvt. Ltd, Asit C. Mehta Forex Pvt. Ltd, Nucleus IT Enabled Services, Asit C. Mehta Financial Services Limited (all providing services other than stock broking,merchant banking and portfolio management services.).

Disclosures

ACMIIL/its associates and its Research analysts have no financial interest in the companies covered on the report. ACMIIL/its associates and Research analysts did not have actual/beneficial ownership of one per cent or more in the companies being covered at the end of month immediately preceding the date of publication of the research report. ACMIIL/its associates or Research analysts have no material conflict of interest, have not received any compensation/benefits for any reason (including investment banking/ merchant banking or brokerage services) from either the companies concerned/third parties with respect to the companies covered in the past 12 months. ACMIIL/its associates and research analysts have neither managed or co-managed any public offering of securities of the companies covered nor engaged in market making activity for the companies being covered. Further, the companies covered neither are/nor were a client during the 12 months preceding the date of the research report. Further, the Research analyst/s covering the companies covered herein have not served as an officer/director or employee of the companies being covered

Disclaimer:

This report is based on information that we consider reliable, but we do not represent that it is accurate or complete and it should not be relied upon such. ACMIIL or any of its affiliates or employees shall not be in any way responsible for any loss or damage that may arise to any person from any inadvertent error in the information contained in the report. To enhance transparency we have incorporated a Disclosure of Interest Statement in this document. This should however not be treated as endorsement of the views expressed in the report.

You are also requested to refer to the disclaimer (which is deemed to be part and parcel and is applicable to this research report as well) : http://www.investmentz.com/disclaimer