### **ROLLOVER SNAPSHOT (D-2)**

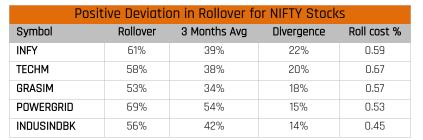
### 24-10-2018

### Nifty Rollover Analysis

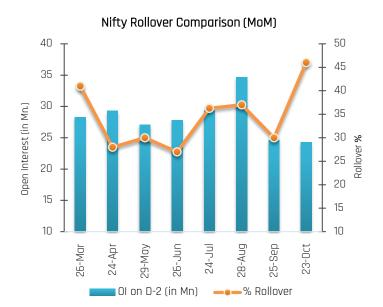
- 1. The rollover for Nifty Futures advances as 46% positions got rolled over to the November series as on D-2 days prior to expiry.
- 2. The current rollovers are higher as compare with its three months average of 34% respectively observed at the same point prior to expiry.
- 3. The rollover cost for long rollovers closed at 47 bps.
- 4. The total open interest in Nifty Futures across all contracts stands at 24.29Mn shares.
- 5. The Market wide Oct expiry rollover is at 42.64% on D-2 as compared to 41.67% on same day of previous expiry.

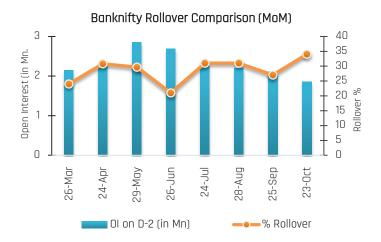
### Banknifty Rollover Analysis

- 6. The BankNifty Oct expiry rollover is higher at 34% on D-2 compared with 27% on same day of previous expiry.
- 7. BankNifty Futures OI stands at 1.86mn shares as against the OI of 2.11mn shares on D-2 of the last series.
- 8. The rollover cost for long rollovers closed at 48 bps.
- 9. The current rollovers in BankNifty are higher as compare with its three months average of 30% respectively observed at the same point prior to expiry.



| Strong Rollover in Non Index Stocks |          |              |            |             |  |  |  |
|-------------------------------------|----------|--------------|------------|-------------|--|--|--|
| Symbol                              | Rollover | 3 Months Avg | Divergence | Roll cost % |  |  |  |
| BOSCHLTD                            | 65%      | 26%          | 39%        | 0.58        |  |  |  |
| INDIANB                             | 56%      | 37%          | 19%        | 0.70        |  |  |  |
| BHARATFIN                           | 59%      | 44%          | 15%        | 0.67        |  |  |  |
| GMRINFRA                            | 50%      | 36%          | 15%        | 0.63        |  |  |  |
| M&MFIN                              | 52%      | 38%          | 15%        | 0.45        |  |  |  |





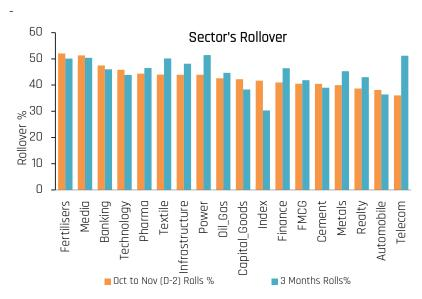
| Negative Deviation in Rollover for NIFTY Stocks |          |              |            |             |  |  |  |
|---|----------|--------------|------------|-------------|--|--|--|
| Symbol  | Rollover | 3 Months Avg | Divergence | Roll cost % |  |  |  |
| BHARTIARTL                                      | 44%      | 61%          | -17%       | -0.04       |  |  |  |
| NTPC  | 26%      | 41%          | -15%       | 0.30        |  |  |  |
| EICHERMOT                                       | 25%      | 38%          | -12%       | 0.57        |  |  |  |
| INFRATEL  | 20%      | 32%          | -11%       | -1.39       |  |  |  |
| TATASTEEL                                       | 47%      | 59%          | -11%       | 0.68        |  |  |  |

| Weak Rollover in Non Index Stocks |          |              |            |            |  |  |  |
|-----------------------------------|----------|--------------|------------|------------|--|--|--|
| Symbol                            | Rollover | 3 Months Avg | Divergence | Roll cost% |  |  |  |
| MCX                               | 19%      | 54%          | -35%       | 0.51       |  |  |  |
| CANFINHOME                        | 35%      | 64%          | -28%       | 0.65       |  |  |  |
| JSWSTEEL                          | 32%      | 59%          | -28%       | 0.56       |  |  |  |
| CESC                              | 16%      | 42%          | -26%       | 0.14       |  |  |  |
| PFC                               | 17%      | 42%          | -26%       | 0.37       |  |  |  |

## **ROLLOVER SNAPSHOT (D-2)**

24-10-2018





### Sector / Stock Rollover Activity:

- 1. From the Sectoral action, rollovers accelerated for FERTILISERS, MEDIA, BANKING, TECHNOLOGY, and CAPITAL GOODS where as low rollovers were seen in TELECOM, POWER, REALTY, METALS and TEXTILE on D-2 as compared to three month's average as highlighted in the chart.
- 2. Within **Nifty50** space Index heavyweight INDUSINDBK, INFY, WIPRO, YESBANK, BPCL, M&M and MARUTI witnessed aggressive rollover in November series while low rolls seen in BHARTIARTL, TATASTEEL, INFRATEL, ONGC, VEDL, EICHERMOT, DRREDDY and RELIANCE.
- 3. From the Midcap space INDIANB, BHARATFIN, GMRINFRA. M&MFIN. HINDZINC. **VGUARD** GLENMARK saw higher rollover whereas, CANFINHOME, JSWSTEEL, CESC. TATACOMM, AUROPHARMA, CGPOWER and MGL observed to the low rollovers so far.

# Asit C. Mehta

Retail Research Desk:

Akhil Rathi D: 91 22 2858 3210 Hrishikesh Yedve D: 91 22 2858 3207 D: 91 22 2858 3208 Neeraj Sharma Rohan Gawale D: 91 22 2858 3213 Vrinda Aditya D: 91 22 2858 3209 **Dhiral Shah** D: 91 22 2858 3211

Email: retailresearch@acm.co.in

Research Analyst Registration Number:

INH000002483

C IN: U65990MH1993PLC075388

An ISO 9001:2008 Certified Company



Follow us on:











Information pertaining to Asit C. Mehta Investment Interrmediates Limited (ACMIIL):

ACMIIL is a SEBI registered Stock Broker, Merchant Banker and Depository Participant. It is also a AMFI registered Mutual Fund Distributor. It does not have any disciplinary history. Its associate/group companies are Asit C. Mehta Commodity Services Limited, Asit C. Mehta Realty Services Pvt. Ltd, Asit C. Mehta Forex Pvt. Ltd, Nucleus IT Enabled Services , Asit C. Mehta Financial Services Limited (all providing services other than stock broking and merchant banking).

### Disclosures

ACMIIL/its associates and its Research analysts have no financial interest in the companies covered on the report. ACMIIL/its associates and Research analysts did not have actual/beneficial ownership of one per cent or more in the companies being covered at the end of month immediately preceding the date of publication of the research report. ACMIIL/its associates or Research analysts have no material conflict of interest, have not received any compensation/ benefits for any reason (including investment banking/merchant banking or brokerage services) from either the companies oncerned/third parties with respect to the companies covered in the past 12 months. ACMIIL/its associates and research analysts have neither managed or co-managed any public offering of securities of the companies covered nor engaged in market making activity for the companies being covered. Further, the companies covered neither are/nor were a client during the 12 months preceding the date of the research report. Further, the Research analyst/s covering the companies covered herein have not served as an officer/director or employee of the companies being covered

### Disclaimer:

This report is based on information that we consider reliable, but we do not represent that it is accurate or complete and it should not be relied upon such. ACMIL or any of its affiliates or employees shall not be in any way responsible for any loss or damage that may arise to any person from any inadvertent error in the information contained in the report. To enhance transparency we have incorporated a Disclosure of Interest Statement in this document. This Follow us on: should however not be treated as endorsement of the views expressed in the report